




## **Paper Fan**

Cut out the pattern along the dotted line and teach your child how to make an accordion fold along the solid lines. Then, pinch the edges together on one side to form a totally awesome fan.









## **Rusty and Botasaur Puzzle**

Time to combine it and design it! Cut along the outer edges and glue the puzzle to a piece of cardboard (for example, a cereal box). Once it has dried, help your child cut along the dotted lines to make the puzzle pieces. Scatter them on a table and try to put Rusty and Botasaur back together!



## **Connect The Dots**

Connect the dots to finish Botasaur's smile. Then color him in!

